

battleface Insights

Travel Insurance Buying Behaviour in Australia Q3, 2024 Review





Hosted by Aussie wannabe, Clay Coomer





Quick Fact #1

Australian market for travel insurance is estimated at \$1.9B AUD



Quick Fact #2

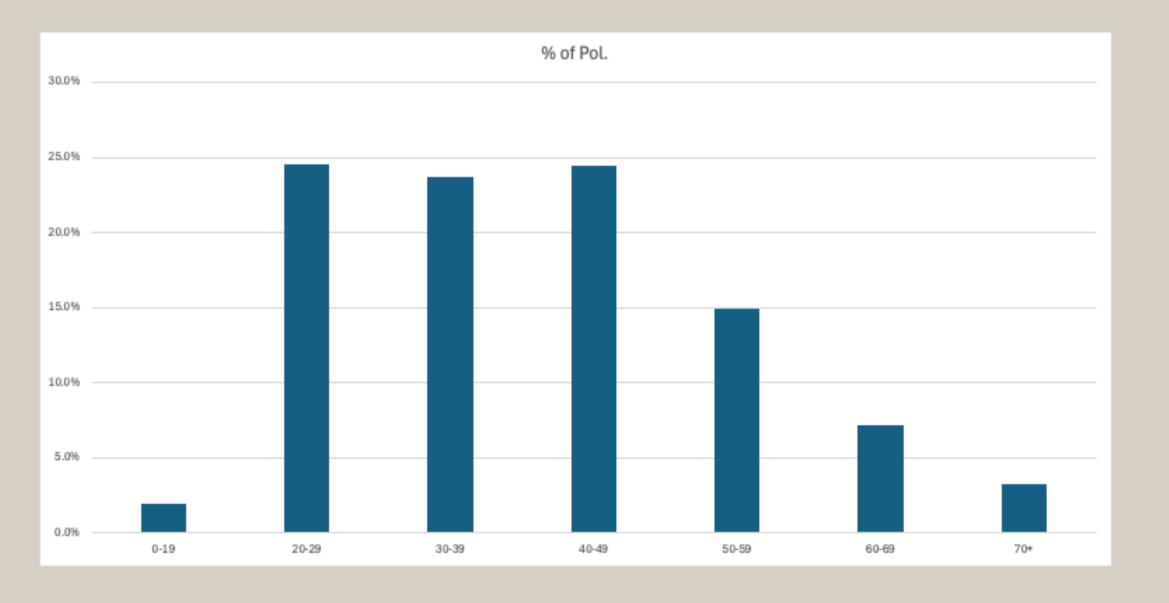
The population of Australia, by US comparison, equates to Texas

Quick Fact #3

US = \$14.92 AUS = \$76







Q battleface

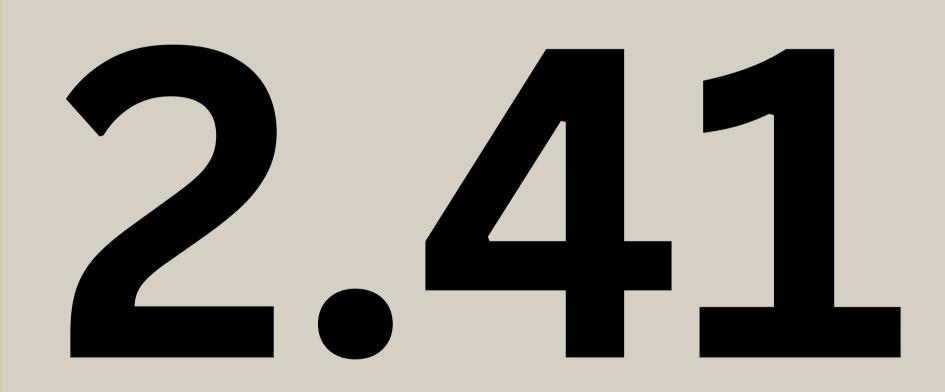


of insured Aussies were between 20 to 49 years of age.









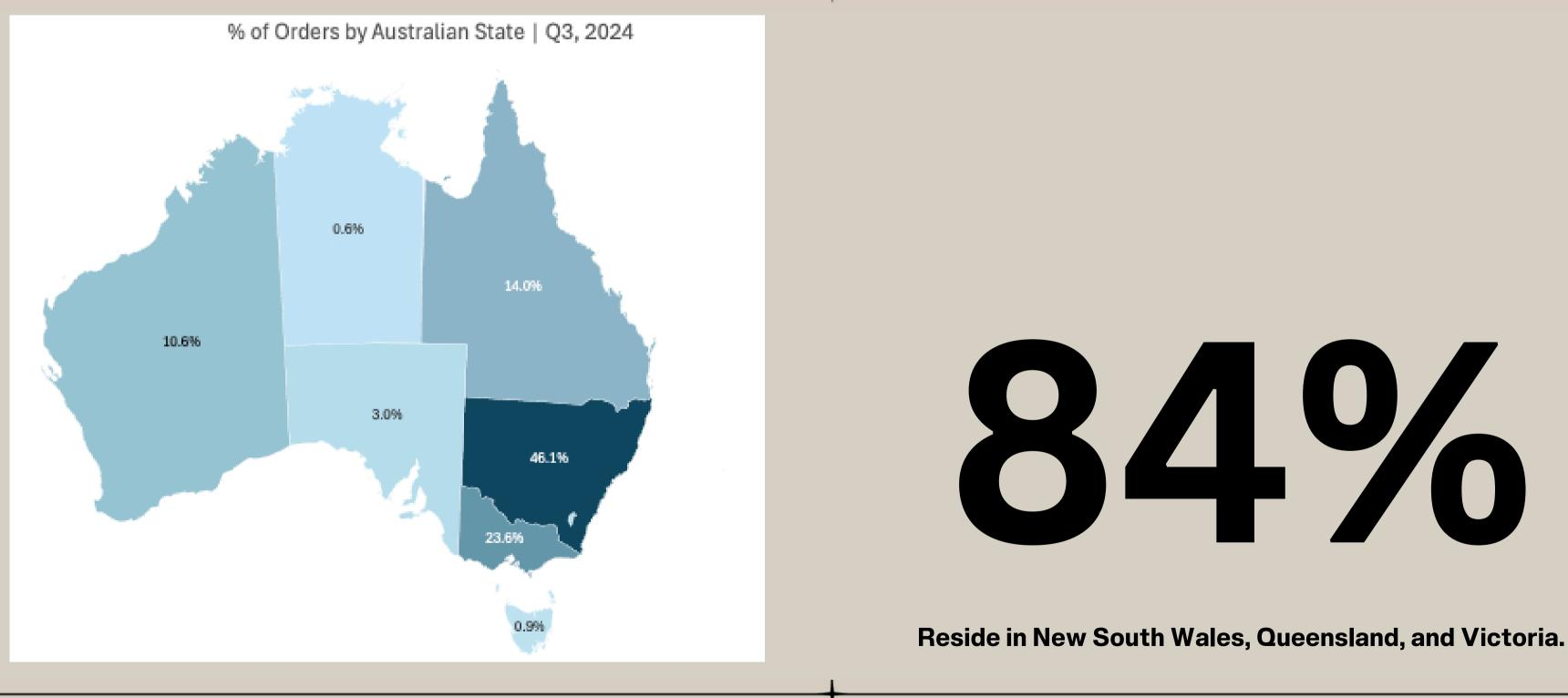
Average amount of premium paid (in AUD) per insured traveller.

O battleface

Average number of insureds per order.







O battleface





Where are they going?

| Primary Destination | % of Total |
|----------------------------|---------------|
| Indonesia | 26.8 % |
| Australia (domestic) | 6.1% |
| Thailand | 6.1% |
| New Zealand | 5.3% |
| Vietnam | 5.0% |
| Japan | 4.7% |
| Fiji | 4.3% |
| Singapore | 3.9% |
| United States | 2.9% |
| Philippines | 2.9% |

One (country) primary destination.





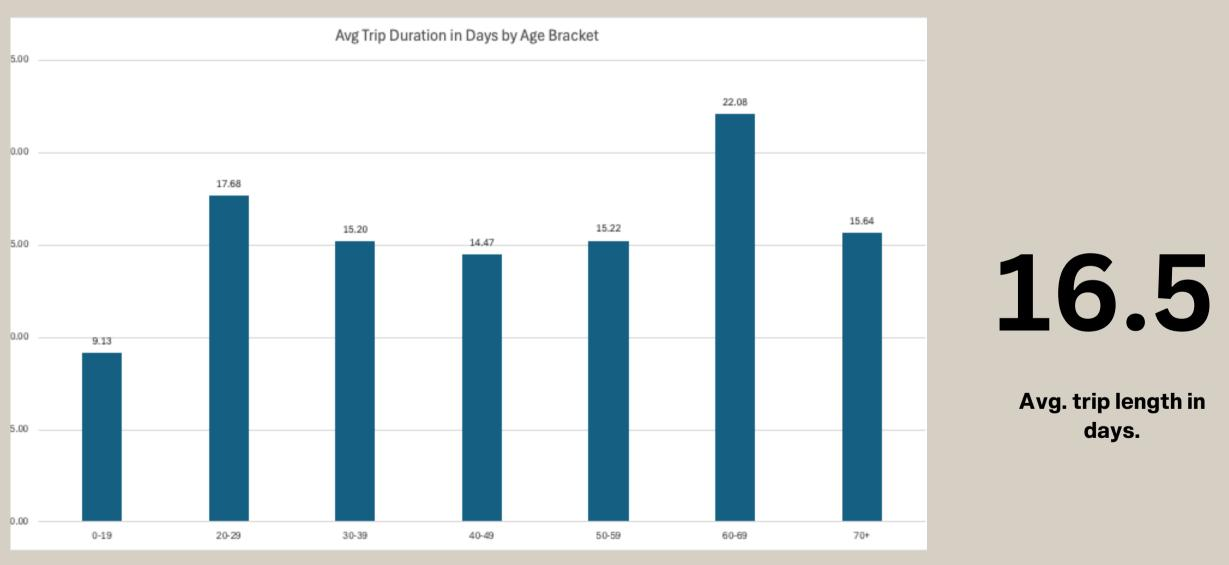


Travelling to multiple countries.





Relevant Trip Information Stats







Avg. # of days to departure.

(Date travel cover is bought to scheduled date of departure)

% of travel insurance quotes that converted.

(battleface DTC channel only)







Gen-Z and Millennial- aged travellers are taking 3-week long trips to nearby **APAC** countries with an emphasis on Indonesia.



Average travellers per policy of 2.4 suggests these younger travellers are going together as small groups, whether it be friends, family, or couples.



The average (policy) premium paid by insured in Q3 was \$83 AUD with 81% of travellers only selecting one country as the destination.



The average number of days between policy purchased and trip departure is 22, suggesting that travel insurance was a last minute transaction leading up to the trip.

battleface

